

Araldite® Structural Adhesives

Agomet® F347 with Hardener Lacquers "No-mix" methacrylate adhesive system

Key properties

- Hardener can be applied to substrate and stored for up to 30 days
- Good results without extensive surface preparation
- Worklife 10 minutes, bonded articles handleable in 20 minutes
- Bonds well to a wide range of metals and plastic materials
- Good impact strength at low temperatures

Description

Agomet F347 with hardener lacquer is a "No-mix" room temperature curing, methacrylate adhesive suitable for bonding metals and plastics. Its high setting rate at room temperature allows handling of the bonded parts within a very short time. The adhesive has an assembly life of 10 minutes. As early as 20 minutes after joining (curing at room temperature), the parts can be handled. The final strength is attained within 24 hours. Bonds produced with Agomet F347 have good flexibility and are resistant to water and oils.

Product data

Properties	Agomet F347	Hardener Lacquer	Lacquer Spray	
Colour (visual)	Beige/Brown	Pale yellow	Pale yellow	
Specific gravity	ca. 1.1	-	-	
Viscosity (Pas)	ca. 70	Low	Very low	
Gelation time (mins) at 23°C	ca. 10 minutes after parts are in contact			

Processing

Pretreatment

The strength and durability of a bonded joint are dependent on proper pretreatment of the surfaces to be bonded, however the methacrylate adhesives can be used effectively with little surface preparation. Ideally joint surfaces should be cleaned with a good degreasing agent such as acetone, iso-propanol or proprietary degreasing agent in order to remove all traces of oil, grease and dirt. Low grade alcohol, gasoline (petrol) or paint thinners should never be used.

The strongest and most durable joints are obtained by either mechanically abrading or chemically etching ("pickling") the degreased surfaces.

Agomet F347 is tolerant to low levels of rolling or drawing oils present on surfaces to be bonded.

Application of adhesive

Depending on the type of application, the hardener lacquer can be applied by spraying, brushing, roll-coating or dipping one or both surfaces to be bonded.

The lacquer dries sufficiently in about 4 minutes to allow bonding, transporting or storage. Surfaces coated with hardener lacquer can be stored for several weeks without losing the hardener's reactivity.

Once the hardener lacquer has dried, the adhesive is applied to one of the two surfaces. Then the parts are joined immediately and fixed under contact pressure. Polymerisation starts as soon as the adhesive touches the hardener lacquer. The bond can be carefully handled after the time indicated overleaf to reach to lap shear strength of 1N/mm².

A layer of adhesive 0.15 to 0.25 mm thick will normally impart the greatest lap shear strength to a joint, although joints of up to 0.8mm gap can be assembled. For joint gap widths up to 0.4 mm, application of hardener lacquer to just one surface is sufficient. To bridge wider joint gaps, hardener lacquer must be applied to both parts. Gaps wider than 0.8 mm should be avoided since the adhesive may not fully cure.

The joint components should be assembled and clamped as soon as the adhesive has been applied. An even contact pressure throughout the joint area will ensure optimum cure.

If adhesive is applied to one surface and hardener lacquer to the other, this method of separate processing allows bonding operations practically independent of the pot life.

Wellmid Electronics (Shenzhen) Co., Ltd. Web: www.wellmid.com Email: wellmid@wellmid.com Tel: 86-755-28168941 Fax: 86-755-22648848

Mechanical processing

Specialist firms have developed metering, spraying and spreading equipment that enables the bulk processing of adhesive. We will be pleased to advise customers on the choice of equipment for their particular needs.

Equipment maintenance

All tools should be cleaned with hot water and soap before adhesives residues have had time to cure. The removal of cured residues is a difficult and time-consuming operation.

If solvents such as acetone are used for cleaning, operatives should take the appropriate precautions and, in addition, avoid skin and eye contact.

Curing speed

Times to minimum shear strength

Temperature	°C	0	10	15	23	40
Cure time to reach	hours	11/2	-	-	-	-
LSS > 1N/mm ²	minutes	-	45	30	15	8
Cure time to reach	hours	21/2	-	-	-	-
LSS > 10N/mm ²	minutes	-	60	45	25	15

LSS = Lap shear strength.

Typical cured properties

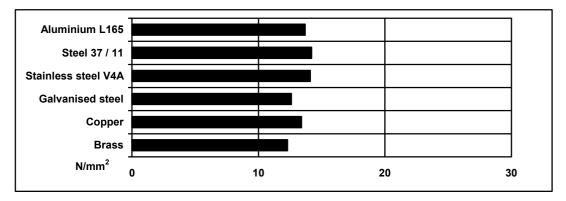
Unless otherwise stated, the figures given below were all determined by testing standard specimens made by lap-jointing $170 \times 25 \times 1.5$ mm strips of aluminium alloy. The joint area was 12.5×25 mm in each case.

The figures were determined with typical production batches using standard testing methods. They are provided solely as technical information and do not constitute a product specification.

Average lap shear strengths of typical metal-to-metal joints (ISO 4587)

Cured for 7 days at 23°C and tested at 23°C

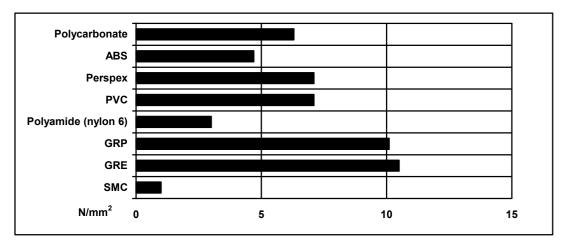
Pretreatment - Sand blasting



Average lap shear strengths of typical plastic-to-plastic joints (ISO 4587)

Cured for 7 days at 23°C and tested at 23°C

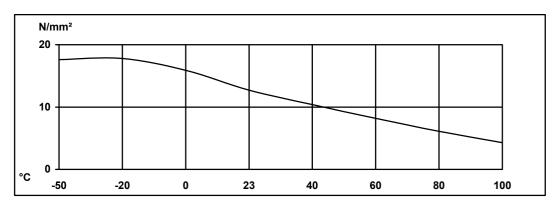
Pretreatment - Lightly abrade and alcohol degrease.



Wellmid Electronics (Shenzhen) Co., Ltd. Web: www.wellmid.com Email: wellmid@wellmid.com Tel: 86-755-28168941 Fax: 86-755-22648848

Lap shear strength versus temperature (ISO 4587) (typical average values)

Cure: = 7 days at 23°C



Roller peel test (ISO 4578) at 23°C 4 N/mm

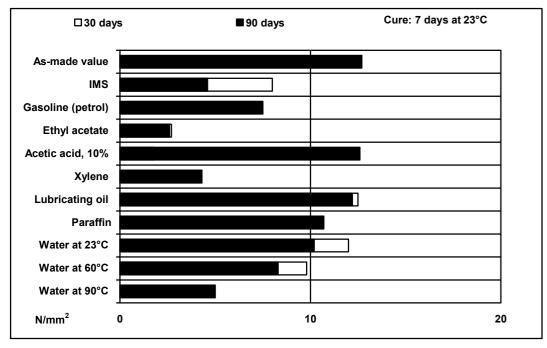
Glass Transition Temperature (Tg) No clear transition – refer to LSS/temp. and G'/temp

Tensile strength ISO R527 type 1 10 MPa Elongation at break: 32% E modulus 850 MPa

Coefficient of thermal expansion (-30°C/+30°C) 133 x 10⁻⁶/°K (Cured 7 days at 23°C)

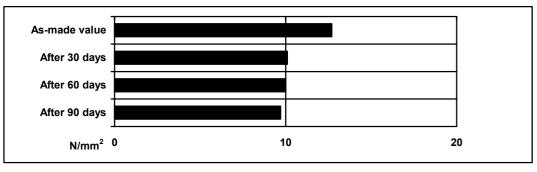
Lap shear strength versus immersion in various media at 23°C (typical average values)

Substrate - gritblasted aluminium



Lap shear strength versus tropical weathering (40/92, DIN 50015; typical average values)


Cure: 7 days at 23°C



Wellmid Electronics (Shenzhen) Co., Ltd. Web: www.wellmid.com Email: wellmid@wellmid.com Tel: 86-755-28168941 Fax: 86-755-22648848

Lap strength versus heat ageing

Cure: 7 days at 23°C



Agomet F 347 bonds tolerate brief temperature excursions of up to 30 minutes at 180°C without destruction of the joint, provided the bonded area itself is not subjected to additional stress.

Thermal cycling

100 cycles of 6 hour duration from -30°C to 70°C: 12.2 N/mm²

Shear modulus (DIN 53345)

cured 7 days at 23°C

Temperature	G' modulus	^ (Tan delta)
0°C	500 MPa	0.09
20°C	360 MPa	0.09
40°C	300 MPa	0.1
60°C	220 MPa	0.14
80°C	100 MPa	0.25
100°C	30 MPa	0.42

Impact shear strength (3cm² bond area, 25mm width)

90°C - 6.5 kJ/m²

23°C - 9 kJ/m²

-20°C - 10.5 kJ/m²

-40°C - 15 kJ/m²

Storage

Agomet F347 and Agomet Hardener Lacquers may be stored for up to 36 months at 2-8°C provided the components are stored in sealed containers. When stored at 23°C the life is a maximum of 6 months. The expiry date, assuming 2-8°C storage, is indicated on the packaging.

Handling precautions

Caution

Our products are generally quite harmless to handle provided that certain precautions normally taken when handling chemicals are observed. The uncured materials must not, for instance, be allowed to come into contact with foodstuffs or food utensils, and measures should be taken to prevent the uncured materials from coming in contact with the skin, since people with particularly sensitive skin may be affected. The wearing of impervious rubber or plastic gloves will normally be necessary; likewise the use of eye protection. The skin should be thoroughly cleansed at the end of each working period by washing with soap and warm water. The use of solvents is to be avoided. Disposable paper - not cloth towels - should be used to dry the skin. Adequate ventilation of the working area is recommended. These precautions are described in greater detail in the Material Safety Data sheets for the individual products and should be referred to for fuller information.

Huntsman Advanced Materials

All recommendations for the use of our products, whether given by us in writing, verbally, or to be implied from the results of tests carried out by us, are based on the current state of our knowledge. Notwithstanding any such recommendations the Buyer shall remain responsible for satisfying himself that the products as supplied by us are suitable for his intended process or purpose. Since we cannot control the application, use or processing of the products, we cannot accept responsibility therefor. The Buyer shall ensure that the intended use of the products will not infringe any third party's intellectual property rights. We warrant that our products are free from defects in accordance with and subject to our general conditions of supply.

Duxford, Cambridge England CB2 4QA

Tel: +44 (0) 1223 832121 Fax: +44 (0) 1223 493322 www.araldite.com © Huntsman Advanced Materials (Switzerland) GmbH

® Araldite and Agomet are registered trademarks of Huntsman LLC or an affiliate thereof in one or more, but not all, countries

Wellmid Electronics (Shenzhen) Co., Ltd. Web: www.wellmid.com Email: wellmid@wellmid.com Tel: 86-755-28168941 Fax: 86-755-22648848

May 2004 Publication No. A 538d GB Page 4 of 4